


Designers and Manufacturers of Hydraulic and Pneumatic Equipment

SC HYDRAULIC ENGINEERING CORPORATION

1130 Columbia Street - Brea, California 92821 - USA • Phone (714) 257-4800 - Fax (714) 257-4810

B O

AB/ABD AIR BOOSTERS & SYSTEMS







A "High Pressure" History...

An innovator and pioneer in the field of hydraulic engineering, SC Hydraulic has been manufacturing air-driven liquid pumps for more than a half of a century.

Founded in 1953 by Bob Vedder and Willie Mohler, the company started with only a few core



products. Basically air-driven liquid pumps. Today, SC Hydraulic's product line has expanded to include an extensive collection of air and gas boosters, power units, systems and selected high-pressure valves.

The product line remained stable through the 1980s seeing successful operation in an ever-increasing number of installations and applications, while sales grew through an expansion of distribution.

Under the leadership of Bob Vedder's daughter, Donna Perez, SC Hydraulic operates a state-of-the-art 65,000 square-foot facility in Brea, California, and is well prepared for future growth and innovation.

Where Hydraulic Force Meets Custom Engineering

With products capable of achieving pressures exceeding 70,000 psig, SC Hydraulic Engineering Corp. is a force to be reckoned with in the field of hydraulic engineering.

SC Hydraulic manufactures a vast array of air-operated hydraulic pumps and boosters for a variety of industries. In addition to our current line of hydraulic products, we can work with you to custom design products to fit the exact specifications of your applications.

An international leader in hydraulic engineering, SC Hydraulic is staffed with educated and certified engineers. They are continually developing new products which are in sync with newly emerging applications, both in the United States and abroad.



In a 65,000 square foot facility, SC Hydraulic is capable of setting the industry's highest standard while maintaining the best delivery times

For Fluid Power...

Contact SC Hydraulic today, to find out more about our capabilities or for a technical data sheet.

AB & ABD SERIES AIR BOOSTERS

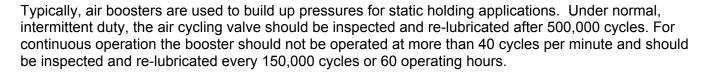
SC Hydraulic Engineering offers a complete selection of air boosters for almost any application. From economical compact single-acting two and four-to-one models to double-acting two and five-to-one models we can size a unit or system to fit your exact requirement.

The principle of the air booster works much the same as our liquid pumps in which a larger air drive piston is directly connected to a smaller pumping piston. The incoming air from the compressor drives the booster and also feeds the supply to the unit.

Pressures can be boosted up to 500 psi on the single-acting AB-4 and as much as 850 psi on our double-acting ABD-5.

All SC air boosters are pre-lubricated at the factory and should not be used with inline air lubricators. Clean, dry air is very important as any grit, moisture, or foreign matter in the air supply can damage the high pressure components. A coalescing

filter is recommended before the air supply and air drive inlet, which can be the same.



Typical Applications

- Extra force for small air clamps, roll tensioners, assembly machines and air presses.
- Top off and maintain pressure in die cushions.
- Release spring actuated brakes
- Top off high pressure tires.
- Increase marginal air pressure to valve actuators.
- Increase maximum torque on small air tools.
- Engine air starter systems.

In addition SC Hydraulic Engineering offers four standard air booster systems, which include an air booster, air controls, pressure gauges, high pressure receiver tank., safety relief and high pressure regulator.

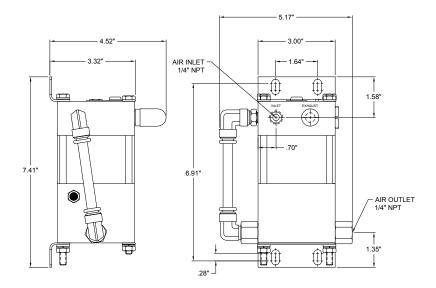
Custom booster systems are also available with multiple boosters, special tanks, custom skids, and more. In most cases a custom booster system can be designed, manufactured, tested and shipped in four weeks or less; usually in less time than our competition can ship a standard unit.

Contact us direct, or one of our qualified distributors, with your specific requirements and let us help you with any of your air booster applications.

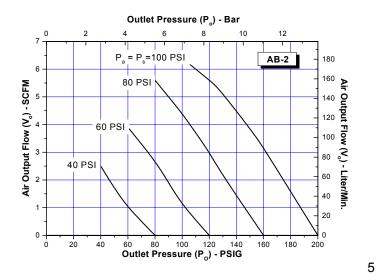
AB-2 & AB-4 SERIES

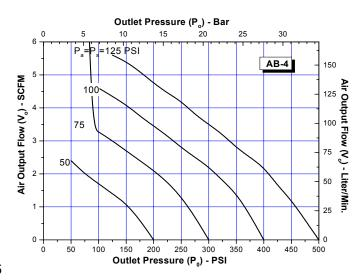
The AB Series air booster is a compact, single-acting unit available in 2:1 or 4:1 ratios. This booster is an inexpensive alternative for applications requiring 100-500 psi static holding pressures when low flow is acceptable.

The air drive and supply are the same so no extra plumbing is required and no electrical connections are needed. The compact and lightweight size, and ability to operate in any position, has broad appeal for in-plant, mobile machinery, and OEM applications. The units are pre-lubricated therefore air line lubrication is not required.



MODEL SELECTION CHART								
Model No.	Maximum Rated Air Supply (Ps)	Maximum Rated Air Outlet (Po)	Connection Ports			Static Outlet	Actual Area	Displacement Per Stroke
			Air Drive	Air Inlet	Air Outlet	Stall Pressure	Ratio	(in3 per cycle)
AB-2	150 psig	300 psig	1/4" NPT		1/4" NPT	2 Pa	2:1	2.9
AB-Z	10.3 bar	21 bar			1/4 INF 1	2 F a	۷. ۱	2.9
AB-4	150 psig	600 psig	1/4" NPT		1/4" NPT	4 Pa	4:1	1.4
	10.3 bar	41 bar						1.4





ABD-2 & ABD-5 SERIES

The ABD-2 and ABD-5 are double-acting, single stage air boosters in 2:1 and 5:1 ratios. These boosters can supply equipment with added air pressure when plant supplies are depleted due to overuse or under-sizing. The volume available from the boosters is ample for most equipment applications or units can be paralleled for additional capacity.

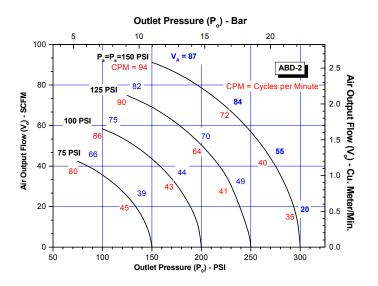
ABD-2 2:1 Ratio Air Booster

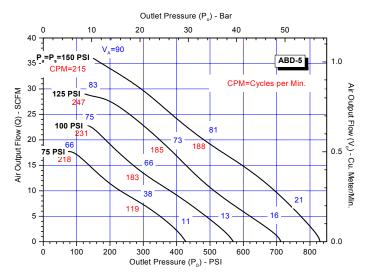
Applications requiring constant cycling should be sized so that the speed of operation does not exceed 40 cycles per minute (CPM). The easiest way to determine if an application meets or exceeds the recommended operating procedures is to fill out the data worksheet on Page 10 OR 11 of the catalog and e-mail (service@schydraulic.com) or fax (714-257-4810) it to our customer service department for sizing assistance.



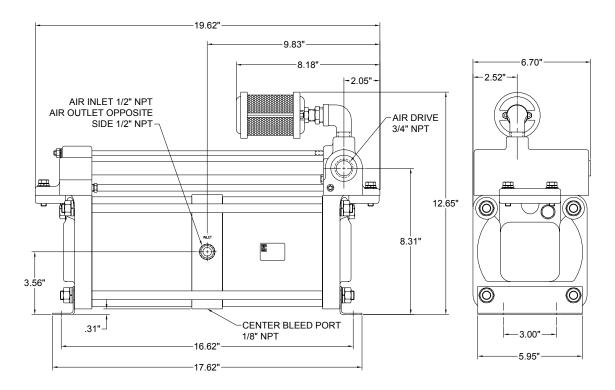
ABD-5 5:1 Ratio Air Booster Shown with Cooling Jacket

MODEL SELECTION CHART								
Model No.	Maximum Rated Air Supply (Ps)	Maximum Rated Air Outlet (Po)	Connection Ports			Static Outlet	Actual Area	Displacement
			Air Drive	Air Inlet	Air Outlet	Stall Pressure	Ratio	Per Stroke (in3 per cycle)
ABD-2	150 psig	300 psig	3/4" NPT	1/2" NPT	1/2" NPT	Pa + Ps	2:1	223
	10.3 bar	21 bar						223
ABD-5	150 psig	855 psig	3/4" NPT	1/2" NPT	1/2" NPT	4.7 Pa + Ps	4.7:1	28.2
	10.3 bar	59 bar						20.2

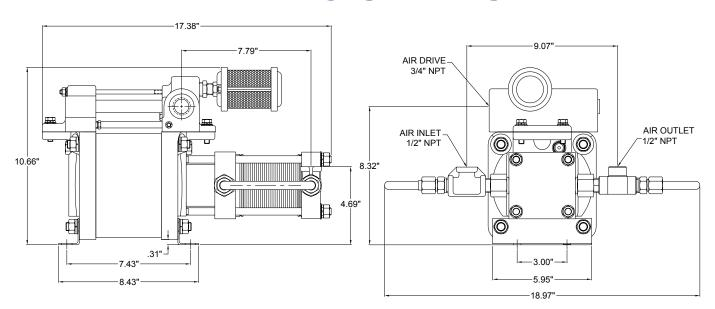




ABD-2 SERIES



ABD-5 SERIES



AB-2 & AB-4 SYSTEMS

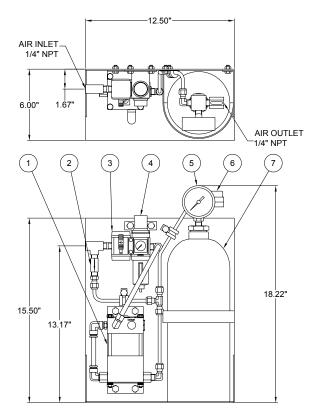
The S10320-AB-2 and S10320-AB-4 Systems provide the most compact sized unit for air booster requirements. Both units consist or either the 2:1 ratio or 4:1 ratio booster, filter/regulator combination with shut-off and air pressure gauge, 200 cubic inch reservoir tank with high pressure gauge.

The components are mounted on a sturdy free standing base and plate. The complete system measures 18 1/4" high by 12 1/2" wide by 6" deep and weighs about 35 pounds

This system is perfect for low flow cycling applications when a reserve of high pressure air (up to 600 psi) is required. The reservoir allows the booster to build up pressure between cycles for higher flow ability than the booster can deliver alone.

S10320-AB-2 2:1 Ratio Air Booster System Note: Old Model Number is S10306 S10320-AB-4 4:1 Ratio Air Booster System Note: Old Model Number is S10304

- (1) AB-2 or AB-4 Air Booster
- (2) Inline Check Valve
- (3) Shut-off Valve
- (4) Air Filter/Regulator
- (5) Receiver Pressure Gauge
- (6) Outlet shut-off Valve
- (7) 200 Cu. Inch Receiver



ABD-2 SYSTEM

The S10320-ABD-2 Air Booster System is built for high volume applications requiring up to 250 psi air reserve in a 15 gallon ASME receiver with our double-acting 2:1 ratio air booster.

The booster and receiver is mounted on a heavy duty skid with forklift provisions and weighs approximately 145 pounds. Installation is simple with a 3/4" NPT inlet to an inline filter and a 1/2" NPT outlet high pressure regulator.

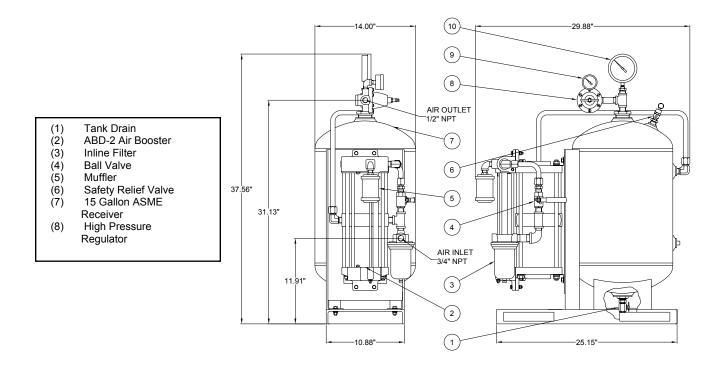
The receiver is protected with a safety relief valve and has both receiver and regulator pressure gauges.

This system is a low cost solution when high pressure and relative high volumes of air is required in a pneumatic application. Contact us or one of our authorized distributors for application or sizing assistance.



S10320-ABD-2 2:1 Ratio Air Booster System

Note: Old Model Number is \$10300



ABD-5 SYSTEM

The S10320-ABD-5 System combines the rugged 5:1 ratio, single-stage, double acting booster with a 600 PSI ASME reservoir for high pressure applications needing a five gallon reserve.

The unit can be mounted either horizontally, as shown, or vertical on a wall or equipment structure. The compete unit weighs approximately 85 pounds.

The system is ready for hook-up to an air supply and includes an inlet filter/regulator with shut-off and gauge, safety relief valve, muffler, high pressure regulator, and high pressure reservoir and outlet pressure gauges.

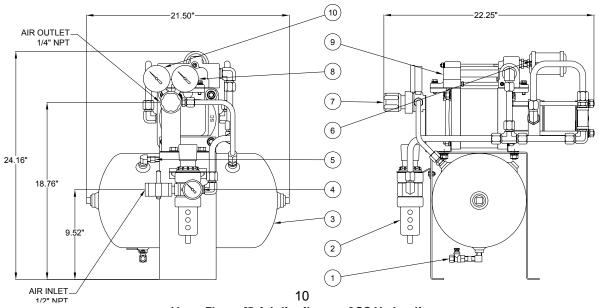
The S10320-ABD-5 system can save money when requirements need up to a 600 PSI supply of air with reserve capacity. Contact us or one of our authorized distributors for application or sizing assistance.

- (1) Tank Drain
- (2) Filter/Regulator with Shut-off
- (3) 5 Gallon 600 PSI ASME Receiver
- (4) Inlet gauge
- (5) Safety Relief Valve
- (6) Muffler
- (7) High Pressure Regulator
- (8) Receiver Gauge
- (9) ABD-5 Air Booster
- (10) Outlet Gauge

and with rized

S10320-ABD-5 5:1 Ratio Air Booster System

Note: Old Model number is \$10301



AlsaceFlow official distributor of SC-Hydraulics

8 avenue Dante, 67200 Strasbourg, France • Tel:+33 (0)9 73 67 55 65 • www.a-flow.com • mail@a-flow.com



SC HYDRAULIC ENGINEERING CORPORATION

1130 Columbia Street, Brea, CA 92821 USA - (714) 257-4800 - Fax (714) 257-4810

DATA WORKSHEET AIR BOOSTER

DATE		CONTACT						
CUSTOMER		E-MAIL						
ADDRESS		PHONE						
CITY, STATE, ZIP		FAX						
AIR DRIVE (Pa) & AIR SUPPLY (AIR DRIVE (Pa) & AIR SUPPLY (Ps) INFORMATION							
MAXIMUM PRESSURE	PSI	MINIMUM PRESSURE	PSI					
MINIMUM FLOW AVAILABLE	SCFM							
AIR SUPPLY (Ps) IF DIFFERENT FROM ABOVE								
MAXIMUM PRESSURE	PSI	MINIMUM PRESSURE	PSI					
MINIMUM FLOW AVAILABLE	SCFM							
AIR SUPPLY (Ps) IF DIFFERENT	FROM ABOVE							
OUTLET PRESSURE REQUIRED	PSI	TIME REQUESTED TO F	ILL .					
ACTUAL VESSEL VOLUME TO	FILL (CU. IN. OR FLOW RATE	SCFM					
DIAGRAM OF APPLICATION								



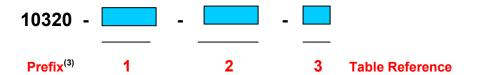
SC HYDRAULIC ENGINEERING CORPORATION

1130 Columbia Street, Brea, CA 92821 USA - (714) 257-4800 - Fax (714) 257-4810

DATA WORKSHEET AIR BOOSTER

DATE	CONTACT
CUSTOMER	E-MAIL
ADDRESS	PHONE
CITY, STATE, ZIP	FAX
AIR DRIVE (Pa) & AIR SUPPLY (Ps) INFORMA	TION
MAXIMUM PRESSURE PSI	MINIMUM PRESSURE PSI
MINIMUM FLOW AVAILABLE SCFM	i
AIR SUPPLY (Ps) IF DIFFERENT FROM ABOVI	E
MAXIMUM PRESSURE PSI	MINIMUM PRESSURE PSI
MINIMUM FLOW AVAILABLE SCFM	
AIR SUPPLY (Ps) IF DIFFERENT FROM ABOV	E
OUTLET PRESSURE REQUIRED PS	SI TIME REQUESTED TO FILL
ACTUAL VESSEL VOLUME TO FILL	CU. IN. OR FLOW RATE SCFM
DIAGRAM OF APPLICATION	

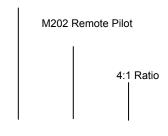
HOW TO ORDER TABLE



Example #1 Booster Only Selection

AB - M202 - 4

AB Series Single Stage



AB - M202 - 4

Example #2 Booster System Selection

S10320 - ABD-M205 - 5

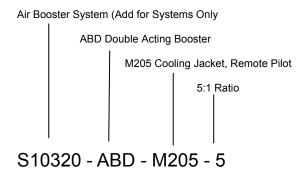


TABLE 1 (1) Gas Booster Series

AB Single Stage

ABD Single Stage Double Acting

TABLE 2 Blank M200 M201 M202 M203	Modification No Modification Refrigerant Recovery (2) No Inlet/outlet Plumbing (2) Remote Pilot No Inlet/outlet Plumbing,
WIZOS	Remote Pilot (2)
M204	Cooling Jacket (2)
M205	Cooling Jacket, Remote Pilot (2)
M206	Cooling Jacket, No Inlet/Outlet Plumbing (2)
M207	Cooling Jacket, No Inlet/Outlet Plumbing, Remote Pilot (2)

TABLE 3 Pressure Ratio

2 AB, ABD

4 AB

5 AB, ABD

8 AB

Notes:

1. Do not fill gap on a two digit description.

2. Available on ABD-5 only.

3. Use prefix for systems only.

LIMITED WARRANTY


SC manufactured products are warranted free of original defects in material and workmanship for a period of one year from date of purchase to first user. This warranty does not include packing, seals or failures caused by lack of proper maintenance, incompatible fluids, foreign materials in the air media, in the fluid media or application of pressures beyond catalog ratings. Products believed to be originally defective may be returned, freight prepaid, for repair and/or replacement to the distributor, authorized service representative or to the factory. If upon inspection by the factory or authorized service representative and the problem is found to be originally defective material or workmanship, repair or replacement will be made at no charge for labor and materials, F.O.B. the point of repair or replacement. Permission to return under warranty should be requested prior to shipment. A Return Material Authorization Number (RMA), the original purchase date, purchase order number, serial number, model number, reason for return or other pertinent data to establish warranty claim must be included in the documentation to expedite the return or replacement to the owner.

If the unit has been disassembled, misused, or altered without prior **written** authorization, warranty is void. If it has been improperly reassembled or substitute parts have been used in place of factory manufactured parts, warranty is void.

Any modification to any SC product which you have made or may make in the future will void warranty. SC disclaims any and all liability obligation, or responsibility for the modified product, and for any claims, demands or causes of action for damage or for personal injuries resulting from the modification and/or use of such a modified SC product.

SC's obligation with respect to its products shall be limited to replacement, and in no event shall SC be liable for any loss or damage, consequential or special, of whatever kind or nature, or any other expense which may arise in connection with or as a result of such products or the use or incorporation thereof in a job. This warranty is expressly made in lieu of all other warranties of merchantability and fitness for a particular purpose. No express warranty and no implied warranties whether of merchantability or fitness for a particular purpose or otherwise, other than those expressly set forth above, shall apply to SC products.

Other catalogs available from SC Hydraulic Engineering. Contact your local distributor or us direct and request the one(s) you need by name or number. Catalogs are also available online at www.schydraulic.com.



Catalog # D15000

D/10 SERIES AIR OPERATED LIQUID PUMPS

Three sizes to choose from with various ratios. Pressures to 65,000 psi

Catalog # D15001

L3 Series Air Operated Liquid Pumps

Compact sized pumps for pressures up to 15,600 psi plus three styles of power units.





Catalog # D15002

L10 SERIES AIR OPERATED LIQUID PUMPS

10" Air drive double-acting pump for pressures up to 30,000 psi.

Catalog # D15005

AIR OPERATED GAS BOOSTERS



Single and double-acting and two stage boosters up to 25,000 psi plus complete gas booster systems.



Catalog # D15007

D/10 SERIES POWER UNITS

Six different types with and without reservoirs and pressures up to 65,000 psi. All non-electric.

Catalog # D15006

PLOW CONTROL AIR PILOT SWITCH VALVES

FLOW CONTROL & AIR PILOT SWITCH VALVES

High pressure check, sequence, release, relief, and air pilot switch valves for liquid and gas applications.

Distributed by:			